# Contents

Lion Paw Shoe Castors	Pages 1 to 9
Foliate Shoe Castors	Pages 10 to 21
Reeded Shoe Castors	Pages 22 to 26
Plain Shoe Castors	Pages 27 to 42
Square Cup Castors with Flange	Pages 43 to 52
Square Cup Castors-Sheer Sided	Pages 53 to 55
Round Cup Castors with Flange	Pages 56 to 66
Round Cup Castors-Sheer Sided	Pages 67 to 68
Round Cup Castors, Roll Top & Decorative	Pages 69 to 77
Slanted Cup Castors	Pages 78 to 80
Round Plate Castors	Pages 81 to 88
Square Plate Castors	Pages 89 to 91
Miscellaneous Forks and Wheels	Pages 92 to 99
Leg Collars	Pages 100 to 102
Wheel Dimensions Chart	Page 103 to 105

## INTRODUCTION AND INFORMATION

Welcome to the revised Castor Supplement. For the first time we have used photographs rather than line drawings and, as far as is possible with three dimensional objects, we have tried to illustrate the castors at their exact size. We have also supplied useful measurements in millimetres and inches (see diagrams opposite). The pages of this catalogue mainly show castors complete with all three parts. When, for some reason, we have no mould for forks or wheels to go with a particular "bucket" or "shoe", we have shown the most compatible ones that we have in mould. You'll find towards the end of the catalogue various forks, wheels and collars, followed by an index of brass and ceramic wheel sizes. All this is to help with matching broken or missing parts of your castors.

#### **WARNING**

Mixing parts from different castors to compose a new one is not a good idea. THEY ARE JUST NOT LEGO. Axle sizes, borings and constuction designs are as varied with our castors as they are with the originals from which they are exactly copied. Mongrel castors are often difficult or impossible to assemble, as well as being bad in terms of authenticity and engineering.

#### **HEIGHT**

It is often a mistake to increase the height of a table or chair **just** by using a high castor: it is better to replace, or add, wood and then use a castor suitable in style and scale to the age of the piece of furniture.

#### WEIGHT

Our castors are no stonger than the 18th and 19th century castors from which they are directly copied. Under great stress and weight the old ones break - so do ours. If there is a thicker and stonger option in the right style, it pays to go for it.


#### **TIMING AND PRICES**

Castors with numbers with a prfix "X" are in the Main Catalogue (under a different number) and are usually available at short notice. Otherwise, we aim to supply you with what you order within 4 weeks, but this cannot be guaranteed. As non Main Catalogue castors will be made specially for you, we will not automatically refund your money if they are returned to us as unsuitable for your purpose. If you have any doubt, please ask for a returnable sample before confirming your order. Prices are those printed in our price list subject to any percentage increase that we have advised. Any other particular change in price will be notified at the time of your order and we will not proceed without your agreement. In the price list, castors for which we have all three parts are priced per part and as complete assembled castors. In other cases assembly charges will vary according to the complexity of the assembly. There are a few castors with numbers exceeding 6000 which are not listed in the price list. Please apply to us for these prices.

#### RIGHT TO REFUSE

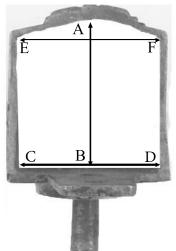
Unfortunately, some of the items illustrated can only be made with great difficulty. We reserve the right to refuse quantity orders when this is so. Similarly, we may refuse to make mongrel castors.

#### NOTES ON MEASUREMENTS GIVEN



C - D Wheel diameters have been measured on the crown of the wheel.

E - F Wheel widths have been measured ignoring and protruding housing A full wheel dimensions chart is given at the back of the catalogue




The A-B measurement= Maximum internal height

The C-D measurement= Maximum internal width at base


The E-F measurement= Maximum internal width at top




**Aperture** 

















**Aperture** 


**Aperture** 


Wheel diameter: 33mm (1 9/32") Wheel width: 13mm (1/2")








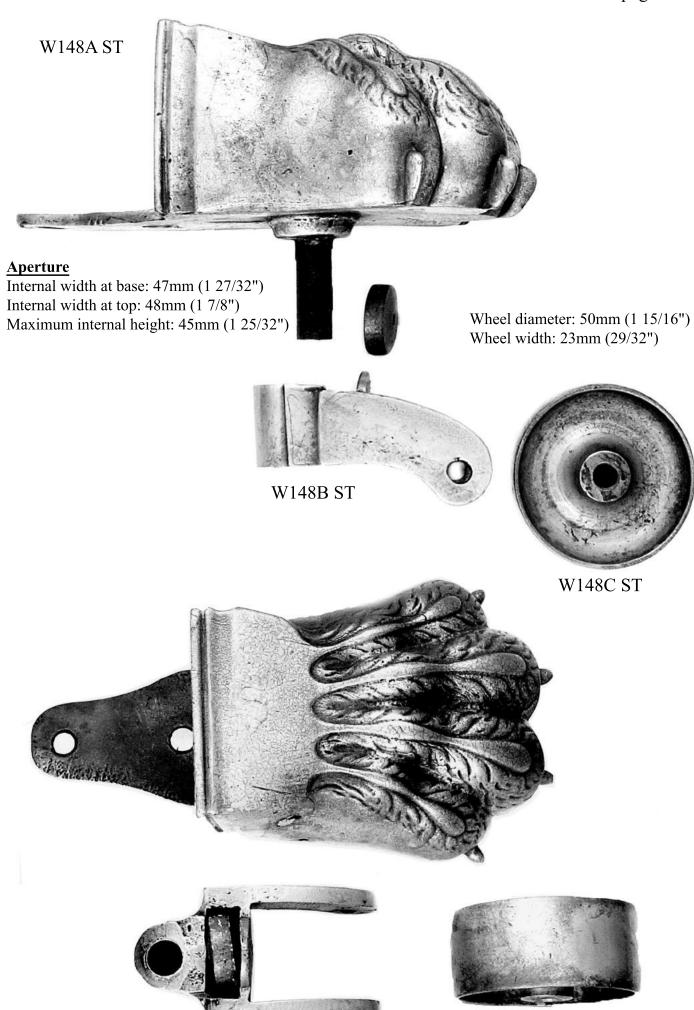


















Wheel diameter: 38mm (1 1/2") Wheel width: 15mm (19/32")

**Aperture** 

Internal width at base: 37mm (1 15/32")
Internal width at top: 35mm (1 3/8")
Maximum internal height: 38mm (1 1/2")



6429B ST

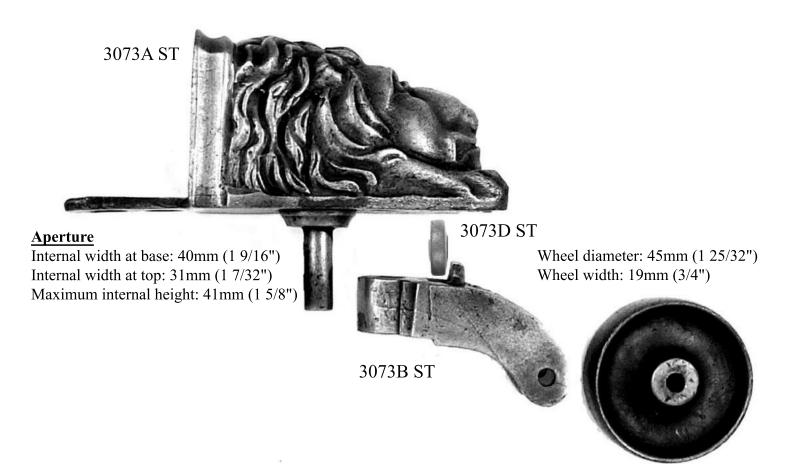


6429C ST










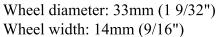















2145C ST













Wheel diameter: 38mm (1 1/2") Wheel width: 14mm (9/16")






XW151C ST



Internal width at base: 36mm (1 13/32")
Internal width at top: 36mm (1 13/32")
Maximum internal height: 40mm (1 9/16")















X1480C ST



Wheel diameter: 26mm (1 1/32") Wheel width: 10mm (13/32")

## **Aperture**

Internal width at base: 22mm (7/8")
Internal width at top: 21mm (13/16")
Maximum internal height: 22mm (7/8")






1811C ST









Wheel diameter: 29mm (1 1/8") Wheel width: 12mm (15/32")

# **Aperture**


Internal width at base: 29mm (1 1/8") Internal width at top: 28mm (1 3/32")

Maximum internal height: 29mm (1 1/8")






1383B ST


















263 ST



Wheel diameter: 32mm (1 1/4") Wheel width: 13mm (1/2")



Internal width at base: 28mm (1 3/32") Internal width at top: 28mm (1 3/32") Maximum internal height: 30mm (1 3/16")





XW150C ST







3459 ST



Wheel diameter: 37mm (1 15/32") Wheel width: 15mm (19/32")

**Aperture** 

Internal width at base: 27mm (1 1/16") Internal width at top: 28mm (1 3/32")

Maximum internal height: 34mm (1 11/32")






X3280C ST

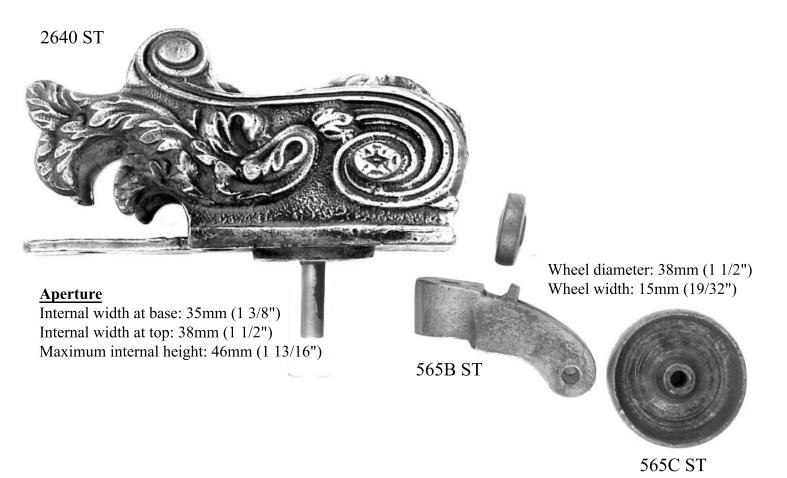







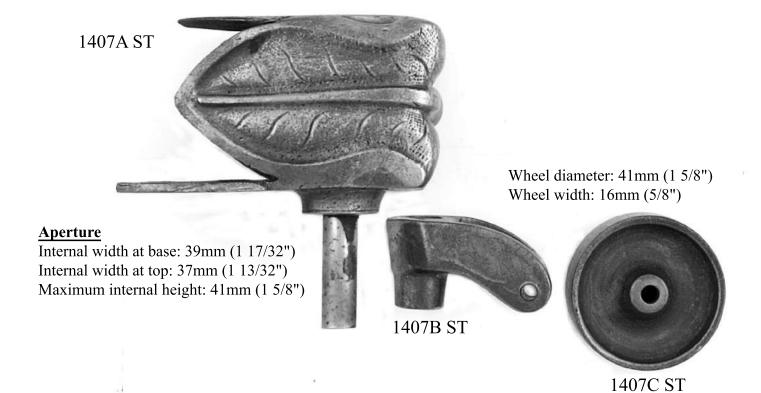









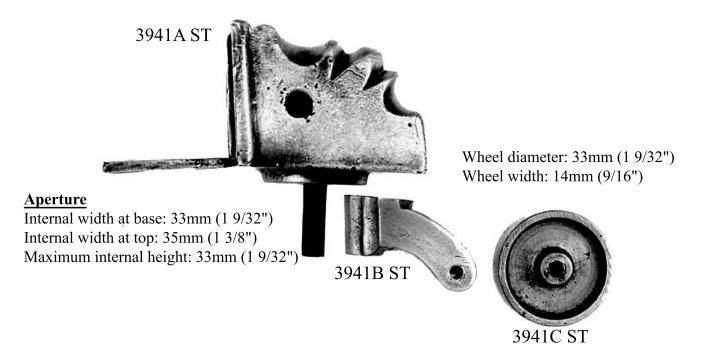









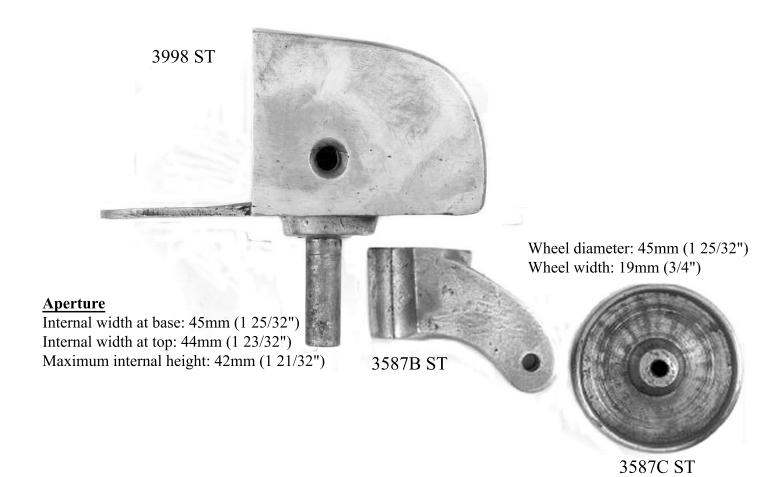

























2590C ST







Wheel diameter: 40mm (1 9/16") Wheel width: 15mm (19/32")

# **Aperture**

Internal width at base: 35mm (1 3/8")
Internal width at top: 35mm (1 3/8")

Maximum internal height: 38mm (1 1/2") 2591B ST



2591C ST









Wheel diameter: 32mm (1 1/4") Wheel width: 13mm (1/2")



XW150C ST









Wheel diameter: 37mm (1 15/32") Wheel width: 15mm (19/32")



X842C ST



Maximum internal height: 39mm (1 15/32")

















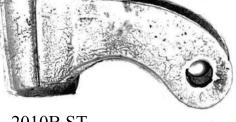
Wheel diameter: 37mm (1 15/32") Wheel width: 15mm (19/36")



1041C ST








2010B ST




Wheel diameter: 48mm (1 7/8") Wheel width: 19mm (23/32")

2010C ST











### **Aperture**

Internal width at base: 25mm (31/32")
Internal width at top: 25mm (31/32")
Maximum internal height: 25mm (31/32")

Wheel diameter: 30mm (1 3/16") Wheel width: 17mm (21/32")




X1585B ST











Wheel diameter: 26mm (1 1/32") Wheel width: 11mm (7/16")



Internal width at base: 26mm (1 1/32")

Internal width at top above chamfer: 19mm (3/4")


Maximum internal height: 26mm (1 1/32")





6078 ST














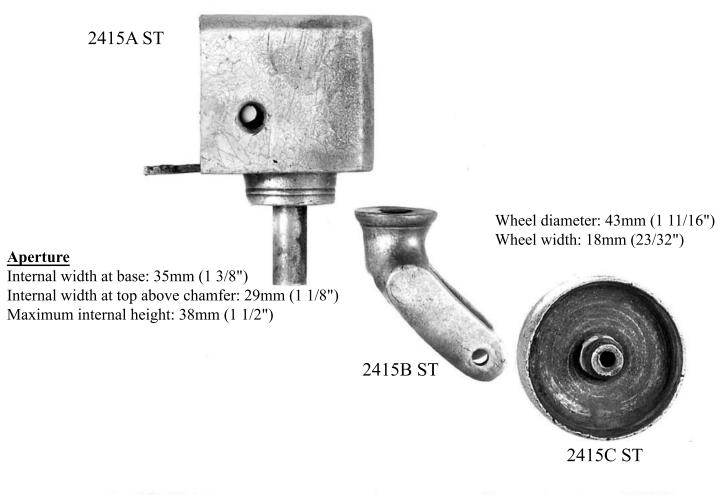


3929C ST































Internal measurement at top: 13mm (1/2") sq. External measurement at top to edge of flange: 18mm (23/32") sq.

783A ST





2984 ST

Internal measurement at top: 15mm (19/32") sq. External measurement at top to edge of flange: 20mm (25/32") x 21mm (13/16")

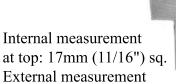
Wheel diameter: 14mm (9/16") Wheel width: 12mm (15/32")



X1812C ST







X1812A ST

at top to edge of flange: 22mm (7/8") sq.



X1812B ST

Wheel diameter: 14mm (9/16") Wheel width: 12mm (15/32")



X1812C ST





## SQUARE CUP CASTORS WITH FLANGE

Wheel diameter: 16mm (5/8") Wheel width: 14mm (9/16")

Internal measurement at top: 16mm (5/8") sq. External measurement at top to edge of flange: 23mm (29/32") sq.





XF39B ST





6177 ST



Wheel diameter: 17mm (21/32") Wheel width: 16mm (5/8")

Internal measurement at top: 17mm (21/32") x 18mm (23/32") External measurement at top to edge of flange: 22mm (7/8") x 23mm (29/32")





X1864C ST



X1864A ST



Wheel diameter: 17mm (21/32") Wheel width: 16mm (5/8")

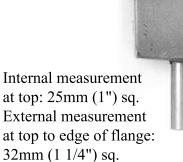
Internal measurement at top: 19mm (3/4") sq. External measurement at top to edge of flange: 27mm (1 1/16") sq.





X1864C ST





X602 ST

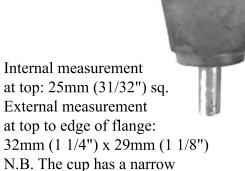




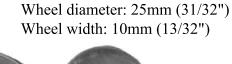
X601C ST







6362A ST







600A ST

flange on one side



Wheel diameter: 20mm (25/32") Wheel width: 17mm (21/32")


Internal measurement at top: 26mm (1 1/32") sq. External measurement at top to edge of flange: 35mm (1 3/8") x 34mm (1 11/32")







600C ST





1039C ST









Wheel diameter: 36mm (1 13/32") Wheel width: 17mm (21/32")

Internal measurement at top: 29mm (1 1/8") sq. External measurement at top to edge of flange: 35mm (1 3/8") sq.



X2418B ST

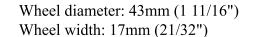
X2418C ST



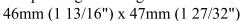


3899A ST





Internal measurement at top: 32mm (1 1/4") sq. External measurement at top to edge of flange:



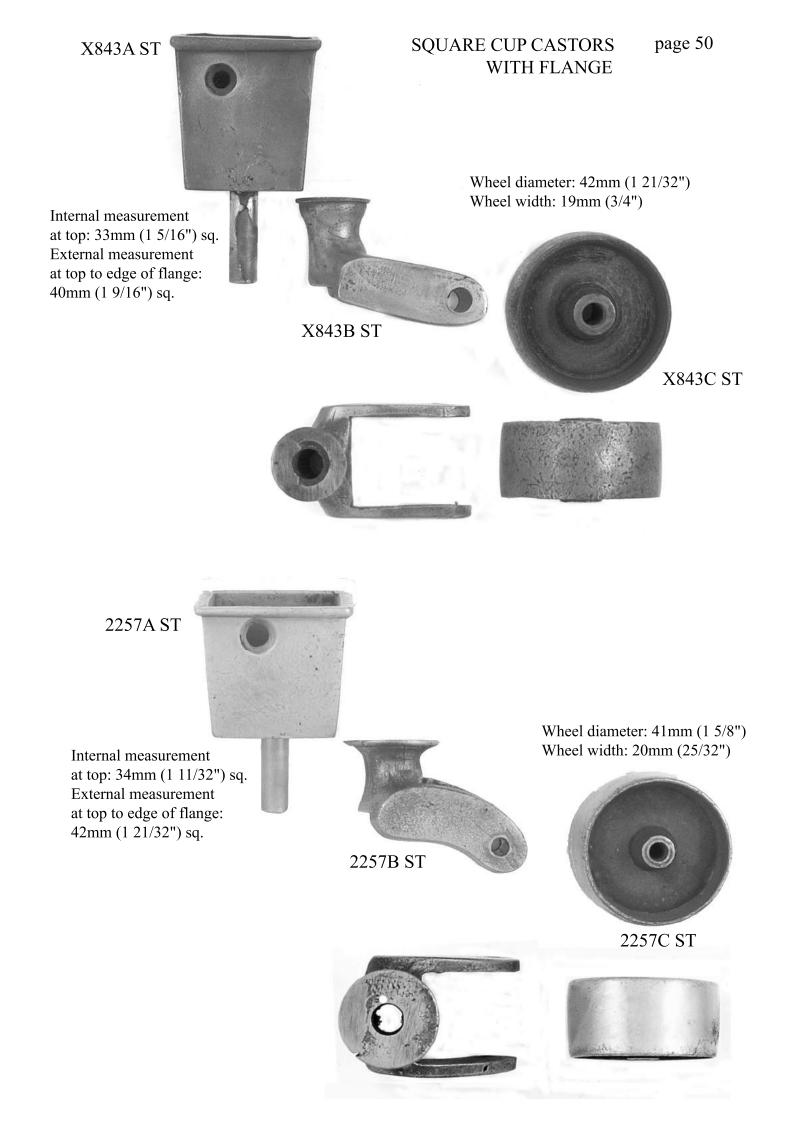


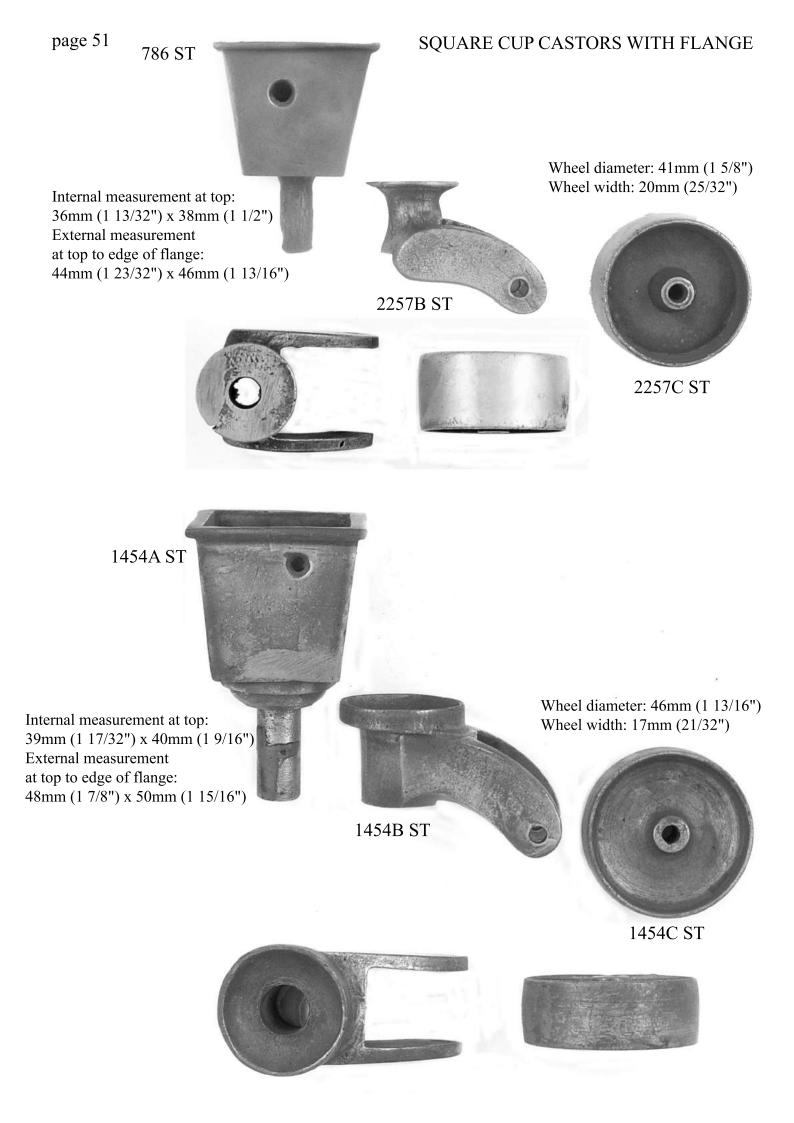


3899C ST





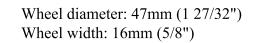








Internal measurement at top: 41mm (1 5/8") sq. External measurement at top to edge of flange: 50mm (1 15/16") sq.





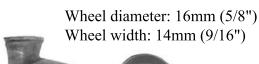
2078C ST



2078B ST



Internal measurement at top: 13mm (1/2") sq.External measurement at top: 16mm (5/8") sq.







XF39C ST

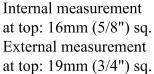




XF39A ST



Wheel diameter: 16mm (5/8") Wheel width: 14mm (9/16")







XF39C ST



6625A ST



Wheel diameter: 16mm (5/8") Wheel width: 16mm (5/8")

Internal measurement at top: 17mm (21/32") sq. External measurement

at top: 19mm (3/4") x 20mm (25/32")





6625C ST



6245A ST



Internal measurement at top: 20mm (25/32") External measurement

at top: 23mm (29/32") x 24mm (15/16")

Wheel diameter: 20mm (25/32") Wheel width: 19mm (3/4")



6245B ST

6245C ST



X908A ST



Internal measurement at top: 22mm (7/8") sq. External measurement at top: 24mm (15/16") sq.



X908B ST

Wheel diameter: 20mm (25/32") Wheel width: 16mm (5/8")




X908C ST
































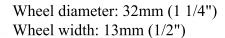




3931 ST



Internal diameter at top: 37mm (1 15/32") External diameter to edge of flange: 43mm (1 11/16")







X582C ST





3588A ST



Internal diameter at top: 37mm (1 15/32") External diameter to edge of flange: 43mm (1 11/16")



3588B ST

Wheel diameter: 43mm (1 11/16") Wheel width: 24mm (15/16")



3588C ST







Wheel diameter: 35mm (1 3/8") Wheel width: 15mm (19/32")



2626C ST





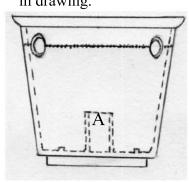


Wheel diameter: 35mm (1 3/8") Wheel width: 18mm (23/32")



2683C ST

A. Cup has internal housing for assembly pin as shown in drawing.





2683B ST



3361A ST



Internal diameter at top: 42mm (1 21/32") External diameter to edge of flange: 49mm (1 15/16")

(Steel disc assembled at base of cup)

Wheel diameter: 43mm (1 11/16") Wheel width: 17mm (21/32")



3361C ST



Internal diameter at top: 44mm (1 23/32") External diameter to edge of flange: 51mm (2")



Wheel width: 19mm (3/4")



Wheel diameter: 45mm (1 25/32")







## **ROUND CUP CASTORS-**SHEER SIDED



Internal diameter at top: 27mm (1 1/16") External diameter at top: 29mm (1 1/8")



X601B ST



Wheel diameter: 27mm (1 1/16") Wheel width: 14mm (9/16")

X601C ST





1794A ST



Internal diameter at top: 27mm (1 1/16") External diameter at top: 31mm (1 7/32")



Wheel diameter: 13mm (1/2") Wheel width: 12mm (15/32")




1794C ST





Internal diameter at top: 30mm (1 3/16") External diameter at top: 33mm (1 9/32")







2145C ST





3987 ST







Castor has no base. 1075A ST (see pg. 86) plate used to complete the assembly.

Internal diameter at top: 33mm (1 9/32")




Wheel diameter: 27mm (1 1/16") Wheel width: 14mm (9/16")





6705C ST




















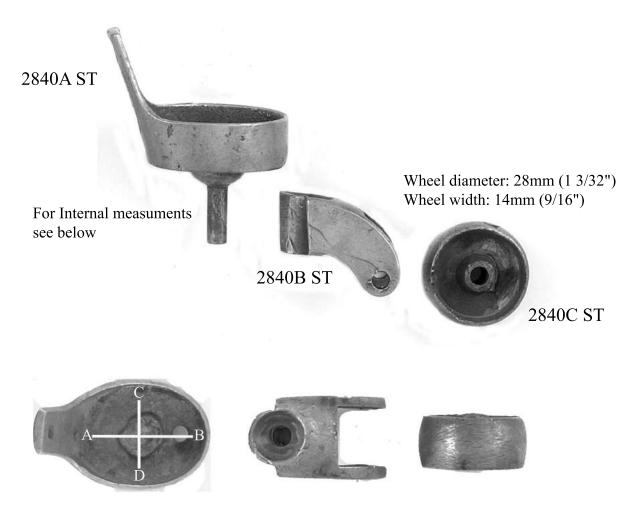
X1585C ST











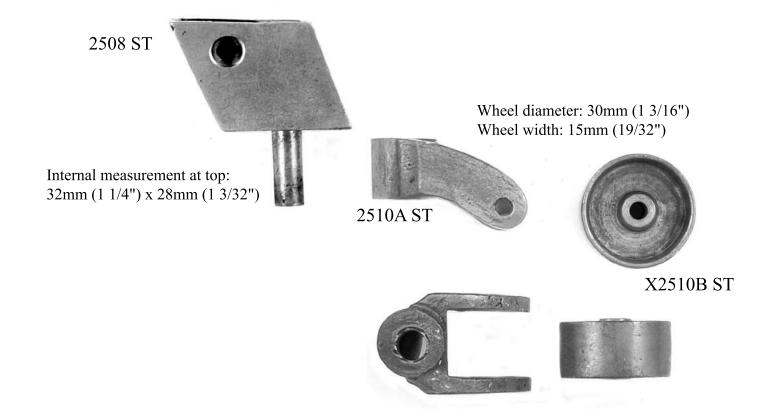


A to B measurment: 35mm (1 3/8") B to C measurment: 27mm (1 1/16") SLANTED CASTORS ARE FREQUENT ON THE BACK LEGS OF CHAIRS AND SOFAS. AS FAR AS POSSIBLE, WE WILL TRY TO USE WHEELS AND FORKS SIMILAR IN STYLE TO THOSE ON EXISTING, OR SELECTED, CASTORS FOR THE FRONT LEGS. THEREFORE, UNLIKE OTHER CASTORS IN THE CATALOGUE, WE HAVE SHOWN NO SUGGESTED WHEELS AND FORKS WHERE NONE EXIST IN MOULD.




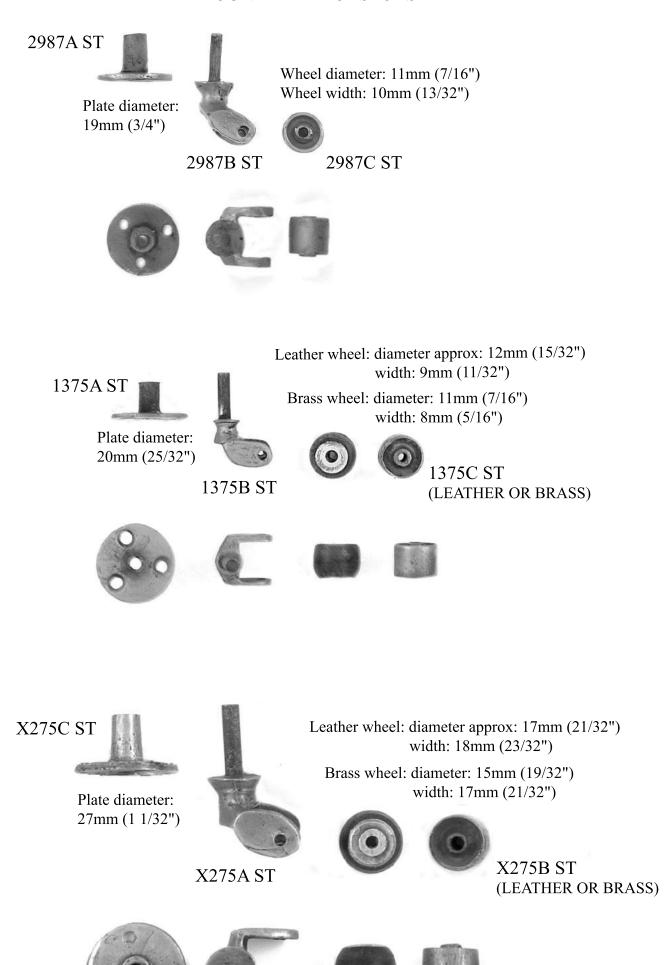


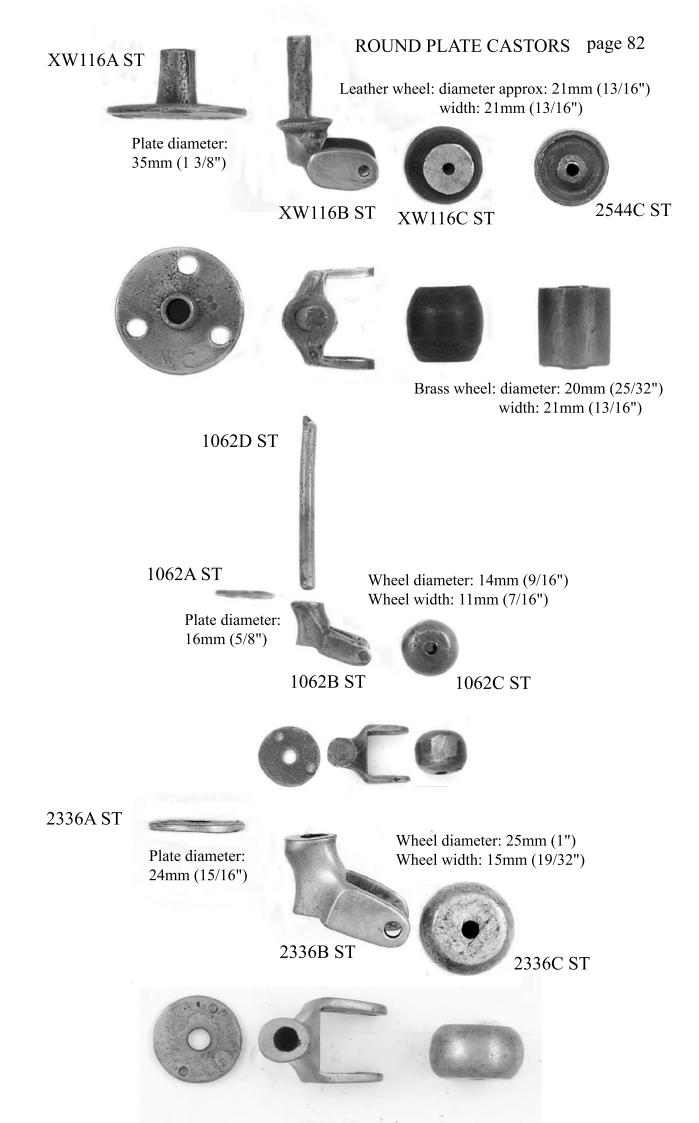


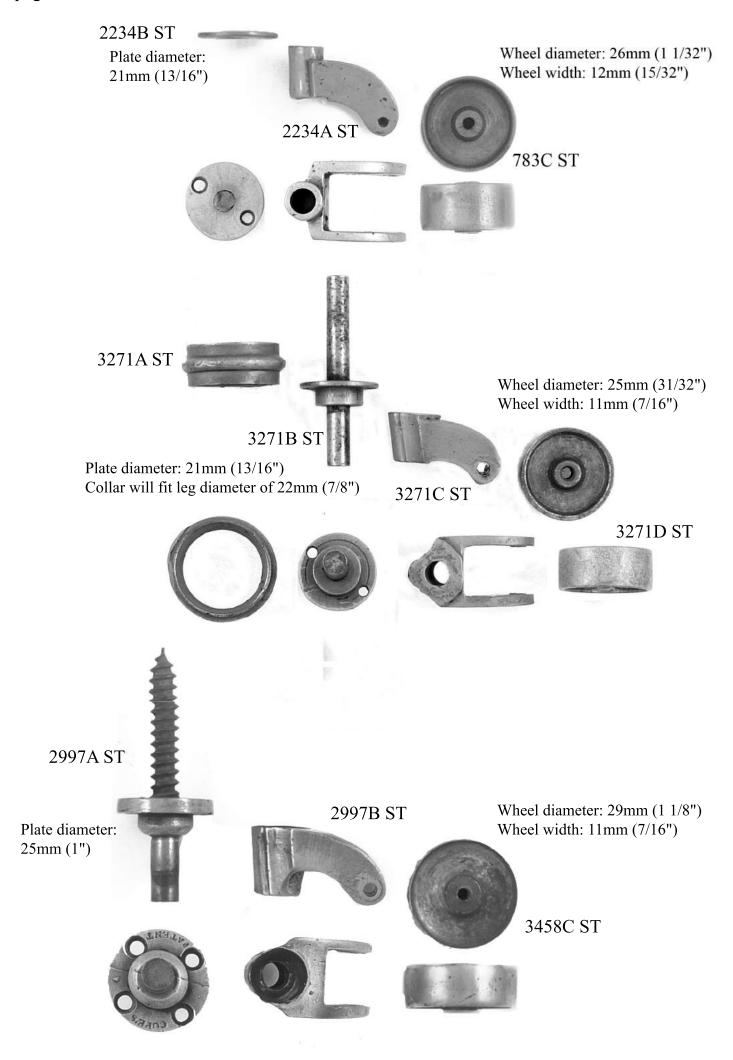
























1075A ST



Plate diameter: 28mm (1 3/32")




Wheel diameter: 35mm (1 3/8") Wheel width: 18mm (23/32")












6369 ST

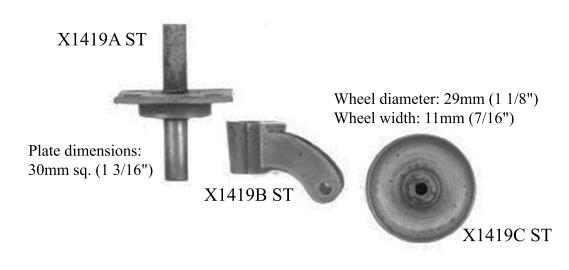


Plate dimensions: 24mm (15/16") x 25mm (31/32")

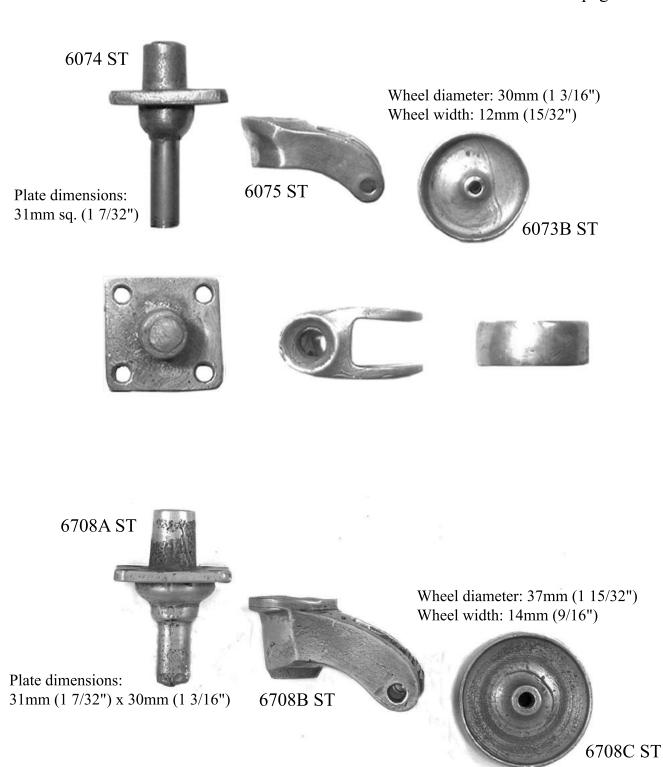


Compatible with several, but not all, small forks and wheels. Please ask advice.


















Wheel diameter: 30mm (1 3/16") Wheel width: 15mm (19/32")

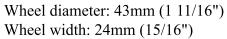




















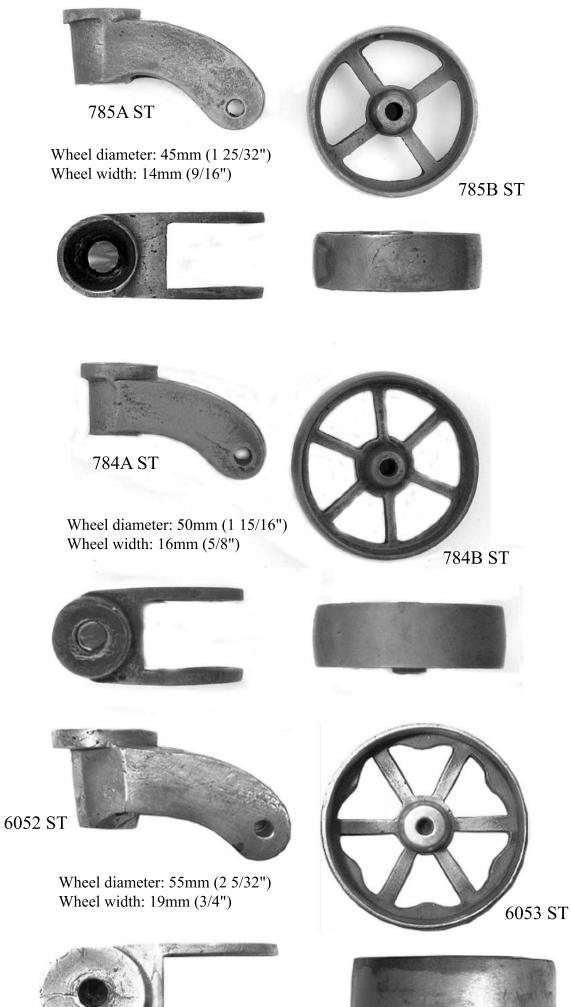
Wheel diameter: 55mm (2 1/8") Wheel width: 21mm (13/16")




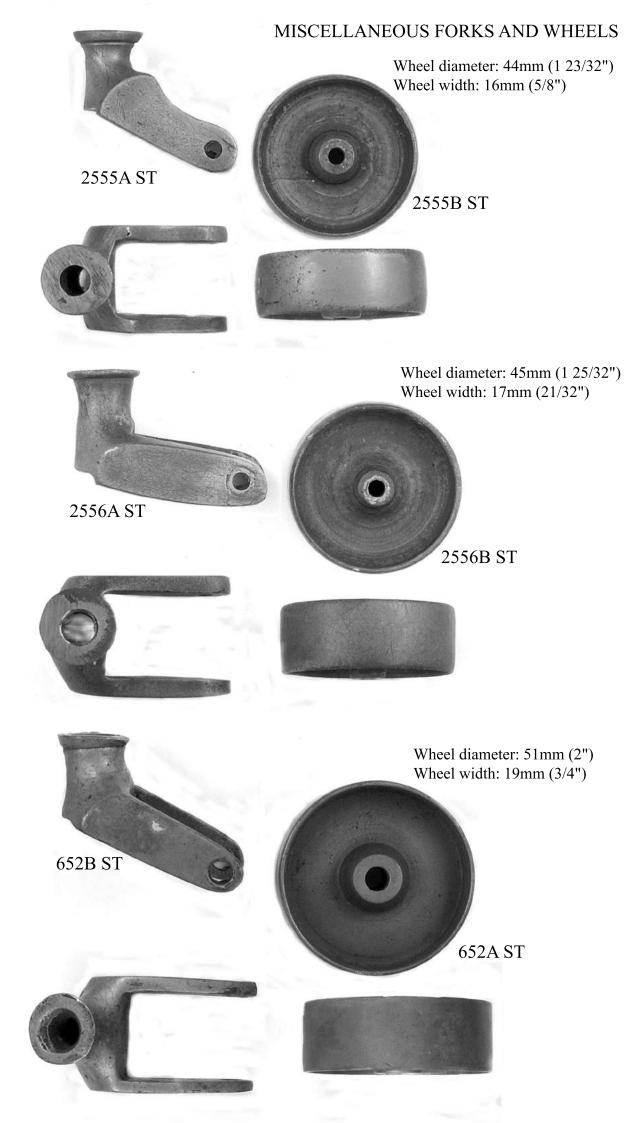





### MISCELLANEOUS FORKS AND WHEELS





















Wheel diameter: 66mm (2 9/16") Wheel width: 9mm (11/32") (Central part asymmetrical as shown)





To fit leg dimension: 32mm sq. (1 1/4") To fit plate diameter: 34mm (1 11/32")

To fit leg dimension: 27mm sq. (1 1/16") To fit plate diameter: 26mm (1 1/32")

#### LEG COLLARS



To fit leg diameter: 26mm (1 1/32") To fit plate diameter: 23mm (29/32")



To fit leg & plate diameter: 26mm (1 1/32")



To fit leg diameter: 26mm (1 1/32") To fit plate diameter: 23mm (29/32")



To fit leg & plate diameter: 27mm (1 1/16")



To fit leg diameter:29mm (1 1/8") To fit plate diameter:28mm (1 3/32")



To fit leg & plate diameter: 29mm (1 1/8")



To fit leg & plate diameter: 32mm (1 1/4")



To fit leg diameter: 33mm (1 9/32") To fit plate diameter: 32mm (1 1/4")





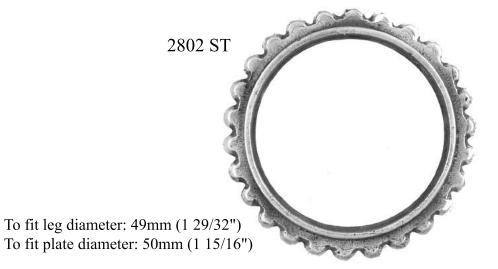
To fit leg & plate diameter: 35mm (1 3/8")



To fit leg diameter: 44mm (1 23/32") To fit plate diameter: 43mm (1 11/16")



To fit leg & plate diameter: 44mm (1 23/32")





### Table of wheel dimensions

Page	Part no:	Wheel dia	Wheel dia	Wheel	Wheel width	Additional
		mm	inches	width mm	inches	information
81	1375 C ST	11mm	7/16"	8mm	5/16"	Also in leather
81	2987C ST	11mm	7/16"	10mm	13/32"	
91	1980B ST	11mm	7/16"	11mm	7/16"	
68	1794C ST	13mm	1/2"	12mm	15/32"	
82	1062C ST	14mm	9/16"	11mm	7/16"	
43	X1812C ST	14mm	9/16"	12mm	15/32"	
67	6667C ST	15mm	19/32"	13mm	1/2"	
81	X275B ST	15mm	19/32"	17mm	21/32"	Also in leather
53	XF39C ST	16mm	5/8"	14mm	9/16"	
53	6625C ST	16mm	5/8"	16mm	5/8"	
56	X678C ST	17mm	21/32"	7mm	9/32"	
44	X1864C ST	17mm	21/32"	16mm	5/8"	
56	2368C ST	18mm	23/32"	8mm	5/16"	
45	2543C ST	18mm	23/32"	17mm	21/32"	
57	705C ST	19mm	3/4"	7mm	9/32"	
86	6383C ST	20mm	25/32"	10mm	13/32"	
54	X908C ST	20mm	25/32"	16mm	5/8"	
46	600C ST	20mm	25/32"	17mm	21/32"	
54	6245C ST	20mm	25/32"	19mm	3/4"	
55	2544C ST	20mm	25/32"	21mm	13/16"	
58	1313C ST	21mm	13/16"	8mm	5/16"	
84	1596C ST	21mm	13/16"	10mm	13/32"	
1	1112C ST	23mm	29/32"	9mm	11/32"	
57	1924C ST	23mm	29/32"	9mm	11/32"	
89	2159C ST	24mm	15/16"	9mm	11/32"	
58	X703CST	24mm	15/16"	9mm	11/32"	
92	6637B ST	24mm	15/16"	9mm	11/32"	
74	6275C ST	24mm	15/16"	20mm	25/32"	
46	6362C ST	25mm	31/32"	10mm	13/32"	
35	702C ST	25mm	31/32"	10mm	13/32"	
32	2143C ST	25mm	31/32"	10mm	13/32"	
1	X907C ST	25mm	31/32"	11mm	7/16"	
83	3271D ST	25mm	31/32"	11mm	7/16"	
60	X2970C ST	25mm	1"	9mm	11/32"	
82	2336C ST	25mm	1"	15mm	19/32"	
85	6768B ST	25mm	1"	21mm	13/16"	
85	3928D ST	25mm	31/32"	22mm	7/8"	
16	1811C ST	26mm	1 1/32"	10mm	13/32"	
56	704C ST	26mm	1 1/32"	10mm	13/32"	
33	6078 ST	26mm	1 1/32"	11mm	7/16"	
43	783C ST	26mm	1 1/32"	12mm	15/32"	
84	6096B ST	26mm	1 1/32"	14mm	9/16"	
69	6705C ST	27mm	1 1/16"	14mm	9/16"	
68	X601C ST	27mm	1 1/16"	14mm	9/16"	
58	3725C ST	28mm	1 3/32"	12mm	15/32"	
77	2840C ST	28mm	1 3/32"	14mm	9/16"	
89	X1419C ST	29mm	1 1/8"	11mm	7/16"	

# Table of wheel dimensions

Page	Part no:	Wheel dia	Wheel dia	Wheel	Wheel	Additional
- 1.81		mm	inches	width mm	width mm	information
59	3458C ST	29mm	1 1/8"	11mm	7/16"	
79	3095C ST	29mm	1 1/8"	11mm	7/16"	
89	X1419C ST	29mm	1 1/8"	11mm	7/16"	
22	6728C ST	29mm	1 1/8"	11mm	7/16"	
16	1383 ST	29mm	1 1/8"	12mm	15/32"	
61	X3914C ST	29mm	1 1/8"	12mm	15/32"	
35	3929C ST	29mm	1 1/8"	17mm	21/32"	
96	606B ST	29mm	1 1/8"	20mm	25/32"	
90	6073B ST	30mm	1 3/16"	12mm	15/32"	
48	2099C ST	30mm	1 3/16"	12mm	15/32"	
2	6144C ST	30mm	1 3/16"	13mm	1/2"	
75	6073A ST	30mm	1 3/16"	16mm	5/8"	
74	X1585C ST	30mm	1 3/16"	17mm	21/32"	
62	X655C ST	31mm	1 7/32"	13mm	1/2"	
78	X433C ST	32mm	1 1/4"	11mm	7/16"	
19	6729C ST	32mm	1 1/4"	13mm	1/2"	
92	488A ST	32mm	1 1/4"	13mm	1/2"	
18	XW150C ST	32mm	1 1/4"	13mm	1/2"	
7	X582C ST	32mm	1 1/4"	13mm	1/2"	
92	906A ST	32mm	1 1/4"	15mm	19/32"	
2	1659C ST	33mm	1 9/32"	13mm	1/2"	
22	3941C ST	33mm	1 9/32"	14mm	9/16"	
48	2145C ST	33mm	1 9/32"	14mm	9/16"	
67	2969C ST	33mm	1 9/32"	15mm	19/32"	
36	2337C ST	34mm	1 11/32"	13mm	1/2"	
96	2416B ST	34mm	1 11/32"	13mm	1/2"	
34	2327C ST	34mm	1 11/32"	15mm	19/32"	
87	X1479C ST	34mm	1 11/32"	17mm	11/16"	
65	2626C ST	35mm	1 3/8"	15mm	19/32"	
65	2683C ST	35mm	1 3/8"	18mm	23/32"	
70	6375C ST	36mm	1 13/32"	14mm	9/16"	
93	F48A ST	36mm	1 13/32"	14mm	9/16"	
98	W121B ST	36mm	1 13/32"	15mm	19/32"	
70	1458C ST	36mm	1 13/32"	15mm	19/32"	
34	X2148C ST	36mm	1 13/32"	17mm	21/32"	
93	2100B ST	37mm	1 15/32"	13mm	1/2"	
62	F47C ST	37mm	1 15/32"	13mm	1/2"	
90	6708C ST	37mm	1 15/32"	14mm	9/16"	
25	2590C ST	37mm	1 15/32"	14mm	9/16"	1
26	1202C ST	37mm	1 15/32"	14mm	9/16"	1
37	X1035C ST	37mm	1 15/32"	14mm	9/16"	1
63	X842C ST	37mm	1 15/32"	15mm	19/32"	1
13	3280C ST	37mm	1 15/32"	15mm	19/32"	1
30	1041C ST	37mm	1 15/32"	15mm	19/32"	
87	1041C ST 1248D ST	37mm	1 15/32"	1311111 18mm	23/32"	
	XW151CST		1 13/32			
12		38mm	1 1/2"	14mm	9/16" 9/16"	
17	803C ST	38mm		14mm		1
25	2506C ST	38mm	1 1/2"	14mm	9/16"	

## Table of wheel dimensions

Page	Part no:	Wheel dia mm	Wheel dia inches	Wheel width mm	Wheel width mm	Wheel width
29	6630C ST	38mm	1 1/2"	14mm	9/16"	inches
71	6429C ST	38mm	1 1/2"	15mm	19/32"	
11	565C ST	38mm	1 1/2"	15mm	19/32"	+
3	X1480C ST	38mm	1 1/2"	15mm	5/8"	+
42	384B ST	38mm	1 1/2"	19mm	3/4"	
88	6636C ST	38mm	1 1/2"	22mm	7/8"	
36	6436C ST	39mm	1 17/32"	11mm	7/16"	
37	603C ST	39mm	1 17/32"	12mm	15/32"	
98	2642B ST	39mm	1 17/32"	16mm	5/8"	
27	2591C ST	40mm	1 9/16"	15mm	19/32"	
93	1380C ST	40mm	1 9/16"	16mm	5/8"	
61	3900C ST	40mm	1 9/16"	17mm	21/32"	
47	1039C ST	40mm	1 9/16"	20mm	25/32"	
99	6809 ST	41mm	1 5/8"	11mm	7/16"	
21	1407C ST	41mm	1 5/8"	16mm	5/8"	
96	2148B ST	41mm	1 5/8"	17mm	21/32"	
38	6095 ST	41mm	1 5/8"	17mm	21/32"	
50	2257C ST	41mm	1 5/8"	20mm	25/32"	
38	1037C ST	41mm	1 5/8"	20mm	25/32"	
73	1878C ST	42mm	1 21/32"	16mm	5/8"	
50	X843C ST	42mm	1 21/32"	19mm	3/4"	
49	3899C ST	43mm	1 11/16"	17mm	21/32"	
66	3361C ST	43mm	1 11/16"	17mm	21/32"	
39	2415C ST	43mm	1 11/16"	18mm	23/32"	
94	1038B ST	43mm	1 11/16"	24mm	15/16"	
64	3588C ST	43mm	1 11/16"	24mm	15/16"	
97	2555B ST	44mm	1 23/32"	16mm	5/8"	
95	785B ST	45mm	1 25/32"	14mm	9/16"	spoked
97	2556B ST	45mm	1 25/32"	17mm	21/32"	
9	3073C ST	45mm	1 25/32"	19mm	3/4"	
66	3587C ST	45mm	1 25/32"	19mm	3/4"	
51	1454C ST	46mm	1 13/16"	17mm	21/32"	
52	2078C ST	47mm	1 27/32"	16mm	5/8"	
31	2010C ST	48mm	1 7/8"	19mm	23/32"	
95	784B ST	50mm	1 15/16"	16mm	5/8"	spoked
6	W148C ST	50mm	1 15/16"	23mm	29/32"	
97	652A ST	51mm	2"	19mm	3/4"	
94	6672B ST	55mm	2 1/8"	21mm	13/16"	
95	6053 ST	55mm	2 5/32"	19mm	3/4"	spoked
72	X802C ST	61mm	2 13/32"	19mm	3/4"	spoked
99	2868 ST	66mm	2 9/16"	9mm	11/32"	spoked

### CHINA WHEEL SIZES (available in brown or white)

Wheel dia	Wheel dia	Wheel	Wheel width	
mm	inches	width mm	inches	
26mm	1"	14mm	9/16"	
29mm	1 1/8"	18mm	23/32"	
32mm	1 1/4"	19mm	3/4"	
38mm	1 1/2"	21mm	13/16"	